Letters & Sounds with Pop





This is Pop

Pop is a little white mouse.

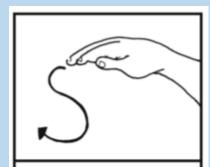
She can be a little bit naughty and sometimes she does silly things but she is here to help us with our Phonics.



First Pop would like us to think about the letters and sounds we have learned.

She wants to make sure we can remember the name of each of the letters and the sound that letter makes.

Let's make a start:



ACTION Weave your hand in an 's' shape, like a snake, and say *ssssss*.



S snake is in the grass 3 times 1 - Bing video





Action Raise hands and snap fingers together as if playing castanets and say k,k,k,k.

CC



Jolly phonics letter c - Bing video







Action

Place one hand above the other, lower the top hand as if an inflatable fish is deflating, and say fffffff.

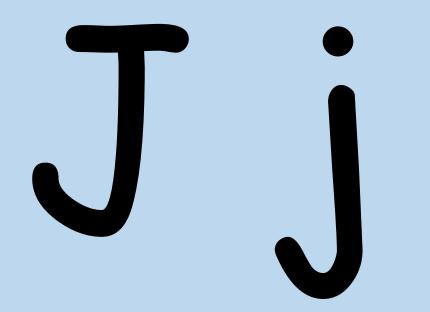
Jolly Phonics "f" Sounds - Bing video



Action Pretend to lick a lolly,saying l,l,l,l.



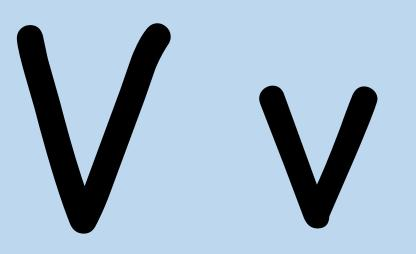
Jolly Phonics "L" Sounds - Bing video





Action Pretend to be a jelly,and wobble,saying j,j,j,jelly.

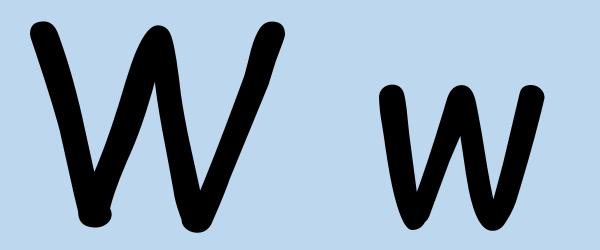
Bing video اللصف الأول - Jolly Phonics J





Action Pretend to be driving along in a van,saying vvvvv.


Jolly Phonics V - Bing video

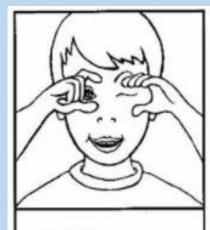




Action Blow onto open hands like the wind, repeating wh, wh, wh

Jolly Phonics W - Bing video






ACTION Pretend to take an x-ray with an x-ray camera, saying ks, ks, ks.

Jolly Phonics X - Bing video







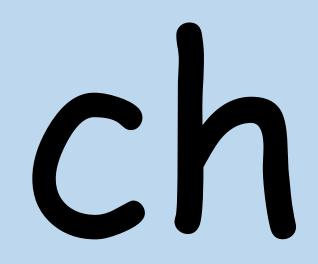
Jolly Phonics Z - YouTube

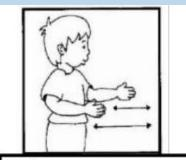


Next Pop wants us to learn about digraphs.

A digraph is when we put two letters together to make a new sound.

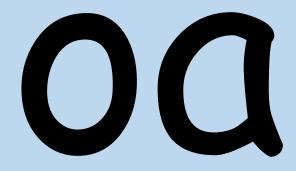
Let's make a start:






Action Pretend to be a steam train moving arms like the piston rods, saying ch,ch,ch.

JOLLY PHONICS Group 6 ch, - Bing video





Action Bring hand up to mouth as if seeing something go wrong , and say oh!.

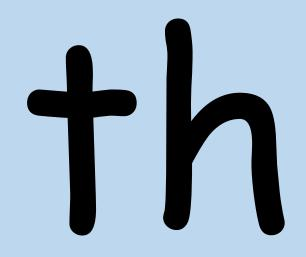





Action

Pretend to be a weightlifter, putting your arms above your head, and say ng, ng, ng.


Jolly Phonics 'ng' - Bing video

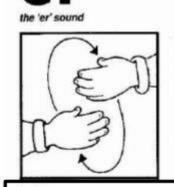




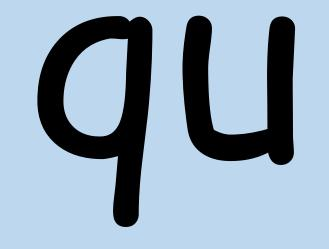
Jolly Phonics /Th/ sound song - Bing video







Action Roll hands over and over each other, and say er, er(as in mixer).



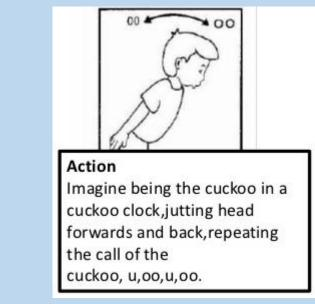



Make a duck s beak with hinged hands, and say qu, qu, qu, quack.


Jolly Phonics Phase Two - Bing video




Action Cup hands around mouth as if hailing a passing boat, saying oi, ship ahoy'.





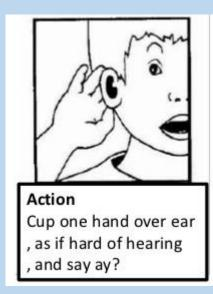




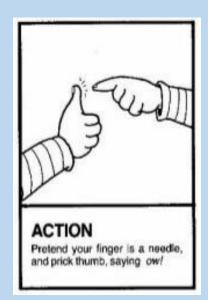
Action Place index finder over your lips ,and say sh,sh.

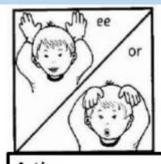
JOLLY PHONICS sh song from Read Australia Having FUN with phonics - Bing video












Action Pretend to be a donkey braying and saying eeyore,eeyore.






Now Pop wants us to learn about trigraphs.

A trigraph is when we put three letters together to make a new sound.

Let's make a start:





Action Stand to attention and salute,saying aye,aye.







Now we have learned all the sounds and all the digraphs and trigraphs that we need to be able to read.

Next Pop wants us to push some sound buttons to read some new words.

We use sound buttons to help us to sound out new words then blend the sounds to read the word.

Let's make a start:

pain

main



light

fight might

hoot mood boot



oink

point





Pop wants us to read some CVCC or CCVCC words.

These are words that have a consonant, then a vowel, then two consonants.

The vowels are: a e i o u

The consonants are all the other letters in the alphabet.

Let's have a look:

That's right in this word it's i



That's right in this word it's o

shops

That's right in this word it's u

must

That's right in this time is a vowel digraph it's oa

roast

That's right in this word it's o

chomp

That's right in this word it's i

ships

That's right in this word it's o

chops

That's right in this word it's u

shuts

That's right in this word it's i

wind

That's right in this word it's e

bend

That's right in this word it's u

dump

That's right in this word it's e

sent



Pop wants us to practise our tricky words.

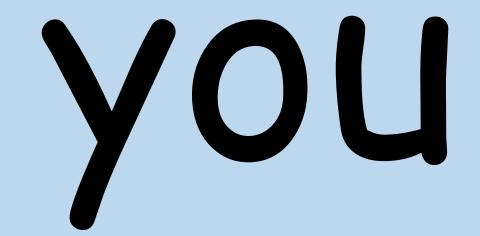
Tricky words are words in English that we can't sound out. We just need to know them.

Let's make a start:



hand







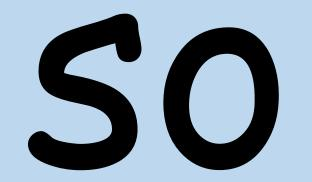




Pop wants us to learn two new tricky words today.

Let's have a look:

Said



Read the first sentence together then write a sentence in your Phonics book:

Pop said "We must have wind for the ship to sail." Pop and Duck can sail the ship with the wind. Pop said "There is so much wind today."