Explore Term

Australia- The Daintree Rainforest



What are we learning this week?

- Geography-
- This week we are going to learn about the Daintree Rainforest and why it is so special.

- · Science-
- We are going to learn about the habitat of the Daintree Rainforest and what animals live there.

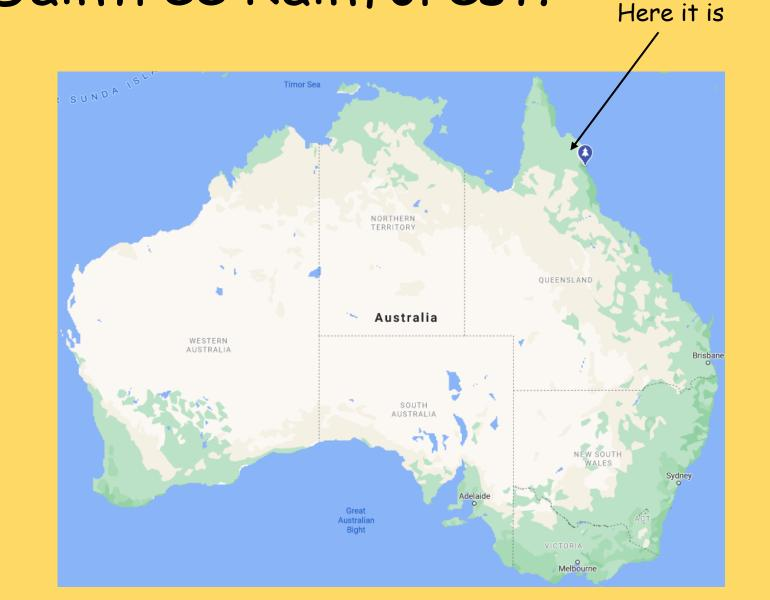
Australian Physical Geography

- Last week you learned about some of the plants and animals native to Australia. Most of the animals we learned about live in a special type of habitat. They live in very dry, hot and open spaces. This means they have had to adapt to survive.
- This week we are going to learn about a different type of habitat in Australia- the Daintree Rainforest.
- Do you think this is going to be a hot or cold place? Dry or wet?
 Will it have big open spaces or be quite inclosed?

Where is the Daintree Rainforest?

TASK 1

- Can you describe where it is on the map? Is it north, south, east or west?
- What colour is it on the map? What do you think this represents?



Here is an example of what the rainforest looks like:

TASK 2

Have a go at drawing this picture. Look at the waterfall and try and recall the Chinese Landscape drawing skills we learned.

Write a paragraph describing the landscape.



Daintree Rainforest's Animals-Birds

Spotted Catbird



Southern Cassowary Great Egret






Daintree Rainforest's Animals-Reptiles


Eastern Water Dragons



Amethystine
Python eating
another snake!



Saltwater Crocodile



Daintree Rainforest's Animals- Frogs

Giant White Lipped Tree Frog







Biology - TASK 3

 Task- Design an information sheet on the animals of the Daintree Rainforest. You can include their name, a picture of them and how they look like they have adapted to their environment.



 The Northern Barred Frog for example has very similar colours to the leaves found in the rainforest. How might this help the frog survive?