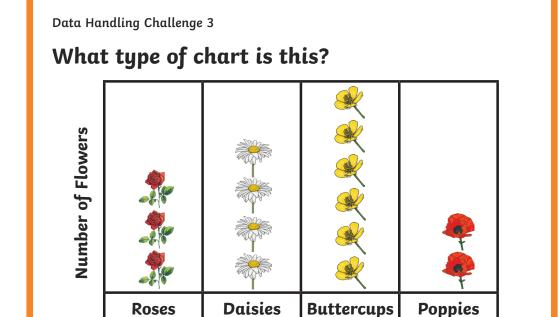
## Data Handling Challenge Cards



Data Handling Challenge 2

## What type of chart is this?

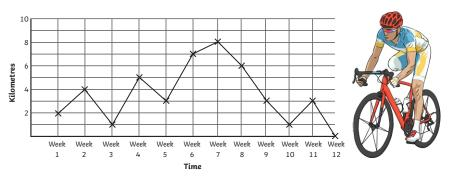
Type of Transport	Number Seen
Bicycle	***************************************
Car	WWWWWWWWWWW
Train	
Aeroplane	##
Bus	
Lorry	###I



## Data Handling Challenge 4 What type of chart is this? Jan Feb Mar Apr May Jun Jul Aug Sept Oct Nov Dec Month

Data Handling Challenge 5

This is a graph showing the kilometres travelled over a period of time while riding a bike.



What is the difference between the distance most travelled and the distance least travelled?

Data Handling Challenge 6

This is a tally chart showing how pupils in a class get to school.

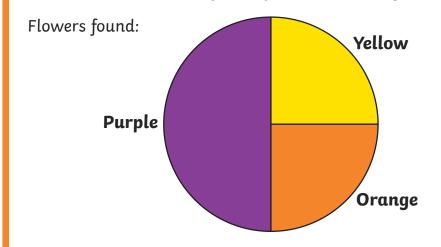
Type of Transport	Number Seen
Bicycle	###
Car	
Train	
Bus	##

How many people travel by car and bus?

Data Handling Challenge 7

What type of chart is this?

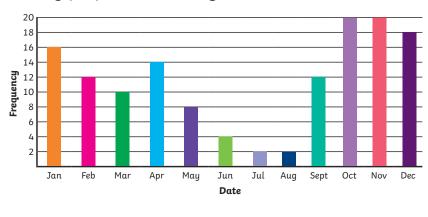
What colour is the next flower found most likely to be?



## Data Handling Challenge 8

This shows how many people visited a skiing chalet throughout the year.

How many people visited **altogether** in the **2 busiest months**?



twinkl.com